How-To Geek

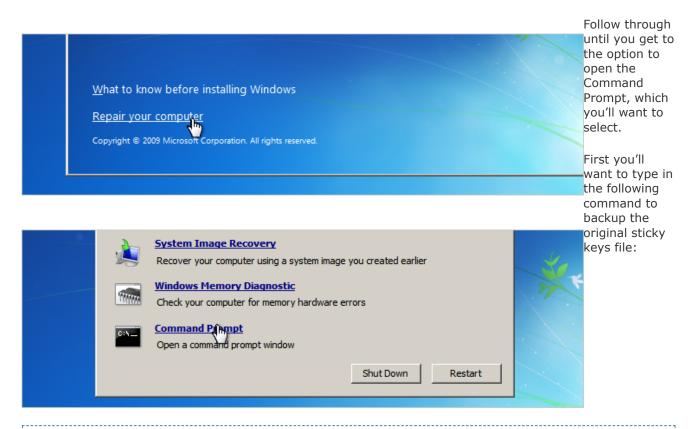
How to Reset Your Forgotten Windows Password the Easy Way



Forgetting your password is never any fun, but luckily there's a really easy way to reset the password. All you need is a copy of the Windows installation disk and one simple command line trick.

Resetting Your Forgotten Windows Password

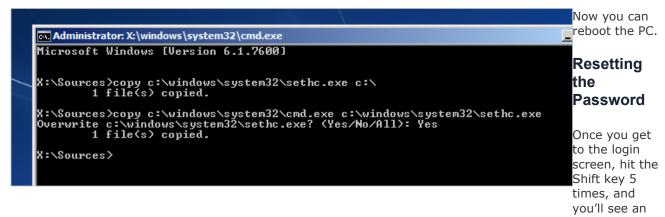
Boot off the Windows disk and select the "Repair your computer" option from the lower left-hand corner.



copy c:\windows\system32\sethc.exe c:\

Then you'll copy the command prompt executable (cmd.exe) over top of the sticky keys executable:

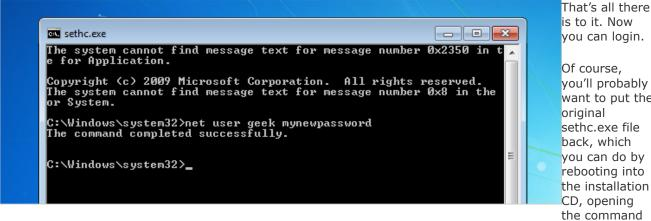
copy c:\windows\system32\cmd.exe c:\windows\system32\sethc.exe



administrator mode command prompt.



net user geek MyNewPassword



prompt, and copying the c:\sethc.exe file back to c:\windows\system32\sethc.exe.

That's all there

want to put the

By The Geek on 11/1/11



Comments are closed on this post.

If you'd like to continue the discussion on this topic, you can do so at our forum.

Go to the Forum